

Universität Stuttgart



Foam-Based Cleaning of Historical Surfaces

Institute of Physical Chemistry

<u>Tamara Schad¹</u>, Natalie Preisig¹, Heinrich Piening², Dirk Blunk³, Wiebke Drenckhan⁴, Cosima Stubenrauch^{1,5}

¹ Institute of Physical Chemistry, University of Stuttgart, 70569 Stuttgart, Germany
² Bayerische Schlösserverwaltung, Schloss Nymphenburg, D-80638 München
³ Universität zu Köln, Institut für Organische Chemie, D-50939 Köln
⁴ Institut Charles Sadron, 23 rue du Loess, 67037 Strasbourg, France
⁵ Institute of Advanced Studies (USIAS), University of Strasbourg, F-67000 Strasbourg



tamara.schad@ipc.uni-stuttgart.de

Introduction



The historical surfaces of artistic and cultural assets are often soiled as a result of long-term exposure to environmental influences.

→ Cleaning these objects is a great challenge as each surface requires a tailor-made cleaning method to remove dirt without damaging the artwork.

Purpose: clean the historic carriages of kings and emperors of past centuries in the Marstallmuseum at Nymphenburg Palace in cooperation with the "Bavarian Administration of State Palaces, Gardens and Lakes".

We were able to reveal that foams have great potential as suitable cleaning agents. Our goal is to develop **new, innovative foam-based cleaning methods.**

Introduction

Reasons:

- reduction of amount of detergent by up to 90 %
- application on hard-to-access surface shapes
- gentle removal by vacuuming

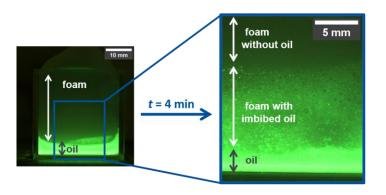


optimized with foams with the "right instability"



Physical Cleaning Mechanisms

Mechanism I - Imbibition



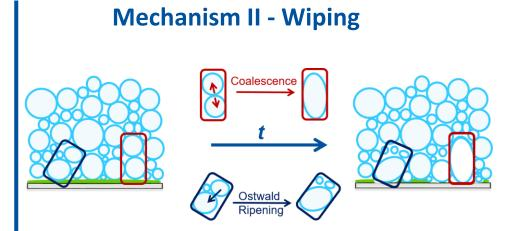
Studying imbibition in the foam: The foam is applied to fluorescent oil (left). Over time, the oil is sucked into the plateau borders of the foam (right) [1,2,3].

Required conditions:

- small bubble sizes
- low liquid fractions

"sponge-effect"

T. Schad *et al., Journal of Colloid and Interface Science*, **2021**, *590*, 311–320.
T. Schad *et al., Nachrichten aus der Chemie*, *GDCH*, **2021**.
T. Schad *et al.*, J Surfact Deterg. **2022**; *25*:377–385.



Schematic drawing of the wiping activity of the bubbles caused by Ostwald ripening and coalescence and subsequent rearranging of the bubbles [1,2,3].

Driving force:

instability of liquid foams

ightarrow bubbles pop and move around




"bubble-wipe"

Optimum Cleaning Foam Properties

Optimum cleaning effect: "right instability"

- → sufficiently stable to maintain "sponge-effect"
- \rightarrow sufficiently unstable to ensure an optimal "bubble-wipe



Photographs of a cleaning test (left) before applying the cleaning foam to the model soiling, (middle) after applying the foam and (right) after the exposure time of t = 15 min and before removing the foam [1].



Combination of Imbibition & Wiping is most efficient [1]

No additional mechanical action is needed: Less is More! → Simply let the foam sit on the surface for a while before removing it by vacuuming.

Cleaning Tests on Real Historical Objects

Historic wooden carved and gold-plated shell on the drawbar of the Renaissance sleigh of King Ludwig II of Bavaria



before cleaning

during cleaning with foam

after cleaning

Conclusion

Historic carved and gilded dolphin on the crowning carriage of king Karl VII



- ✓ successful cleaning result
- no additional mechanical action
- cleaning of rough and vertical surfaces

